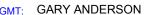


MONTHLY MEMBERSHIP PROGRESS REPORT

District 1 D

Results as of: 5/31/2014

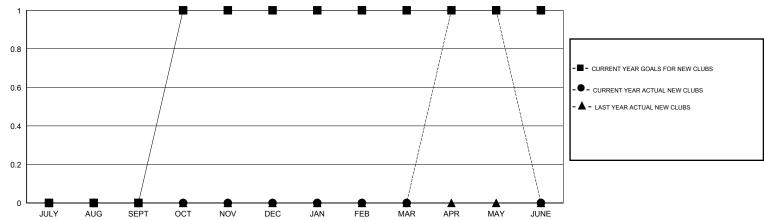


LOCATION ILLINOIS

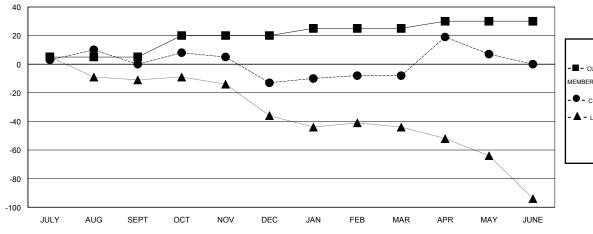
GMT CA 1

		Clubs					Members		
RESULTS FOR 2013-2014					RESULTS FOR 2013-2014				
QUARTER	NEW CLUB GOAL	ACTUAL NEW CLUBS	ACTUAL DROPPED CLUBS	ACTUAL NET GAIN/ LOSS	QUARTER	NEW MEMBER GOAL	ACTUAL TOTAL MEMBERS ADDED	ACTUAL DROPPED MEMBERS	ACTUAL NET GAIN/ LOSS
JULY/AUG/SEPT	0	0	0	0	JULY/AUG/SEPT	5	31	31	0
OCT/NOV/DEC	1	0	0	0	OCT/NOV/DEC	15	35	48	-13
JAN/FEB/MAR	0	0	0	0	JAN/FEB/MAR	5	34	29	5
APR/MAY/JUNE	0	1	0	1	APR/MAY/JUNE	5	43	28	15









- CURR	ENT YEAR GOALS FOR NEW
MEMBERS	

- CURRENT YEAR ACTUAL MEMBERS

- A - LAST YEAR ACTUAL MEMBERS

DROPPED CLUBS: 0	
DROPPED MEMBERS	
DECEASED	31
CLUB CANCELLED	0
OTHER	105
TOTAL	136

36 CLUBS OF 55 ADDED 1 OR MORE NEW MEMBERS	GENDER DISTRIBU MALE FEMALE	<u>FION</u> 1,456 (80.22%) 359 (19.78%)	
CLICK HERE FOR HEALTH ASSESSMENT DATA	FAMILY UNIT MEMBERS HEAD OF HOUSEHOLD		254 125

NON-HEAD OF HOUSEHOLD

129